

Charlotte-Mecklenburg Planning Department

DATE: March 23, 2016

TO: Donald Moore FROM: Ed McKinney

Zoning Supervisor Interim, Planning

Director

SUBJECT: Administrative Approval for Petition No. 1988-002

Attached is the revised site plan for the petition above. This request allows the modification of the proposed site plan as listed below. Since these changes do not alter the intent of the development and meets the requirements of the Charlotte Zoning Ordinance Section 6.207 <u>Alterations to Approval</u>, minor changes, I am administratively approving this plan. Please use these plans when evaluating requests for building permits and certificates of occupancy.

- Site plan for a new drive up ATM
- Landscape plan

Reasons for Staff's support of the request:

• The site plan complies with the conditional notes and still meets the intent of the approved site plan by the City Council.


Note:

All other Zoning, Subdivision, and Tree Ordinances, conditional requirements, and Building Code still apply.

Signage was note reviewed as part of this request.



Wells Fargo - REMOTE DRIVE-UP ATM INSTALLATION CONSTRUCTION DOCUMENTS



James M. Hamill ARCHITECT

580 Decker Drive Suite 170 Irving, Texas 75062 Phone 972/714.0420

Fax 972/714.0282

Local Address:

3126 Milton Road Charlotte, North Carolina 28215

Developer/Applicant/Designer:

Matt Kiger
Security Vault Works
2007 Gateway Boulevard
Charlotte, NC 28208
704-399-4166 Ext. 1503

Schedule of Drawings

GENERAL

CS.1 - Cover Sheet CS.2 - Appendix B

ARCHITECTURAL

A.1 - Site Plan

A.2 - Existing and Demo Plan

A.3 - Proposed Plan and Elevation

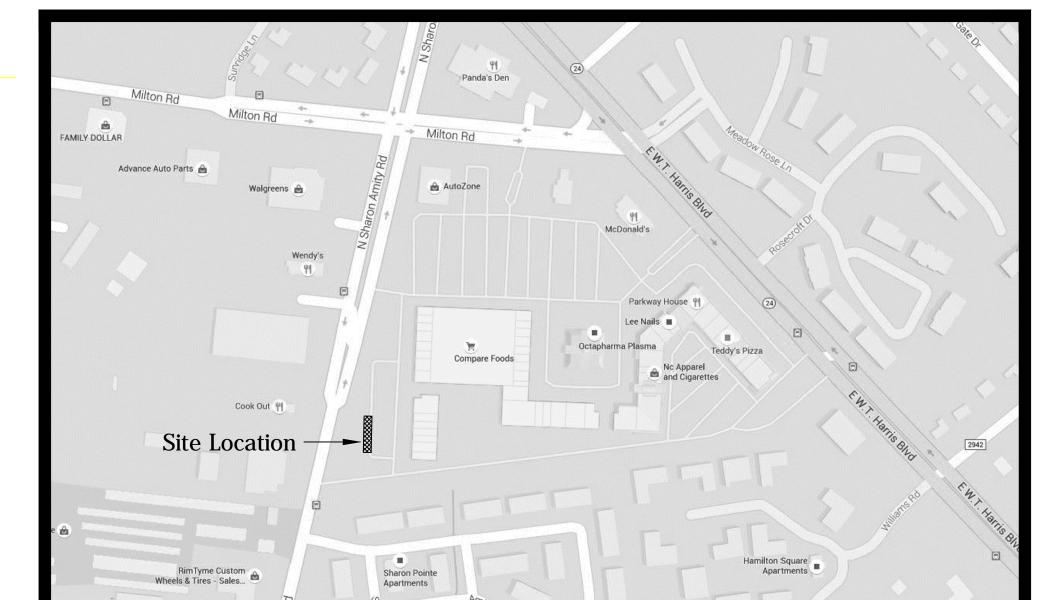
A.4 - Details

A.5 - Details

Cut - B3885 Cutsheets

Site Location Map

Scale: NOT TO SCALE




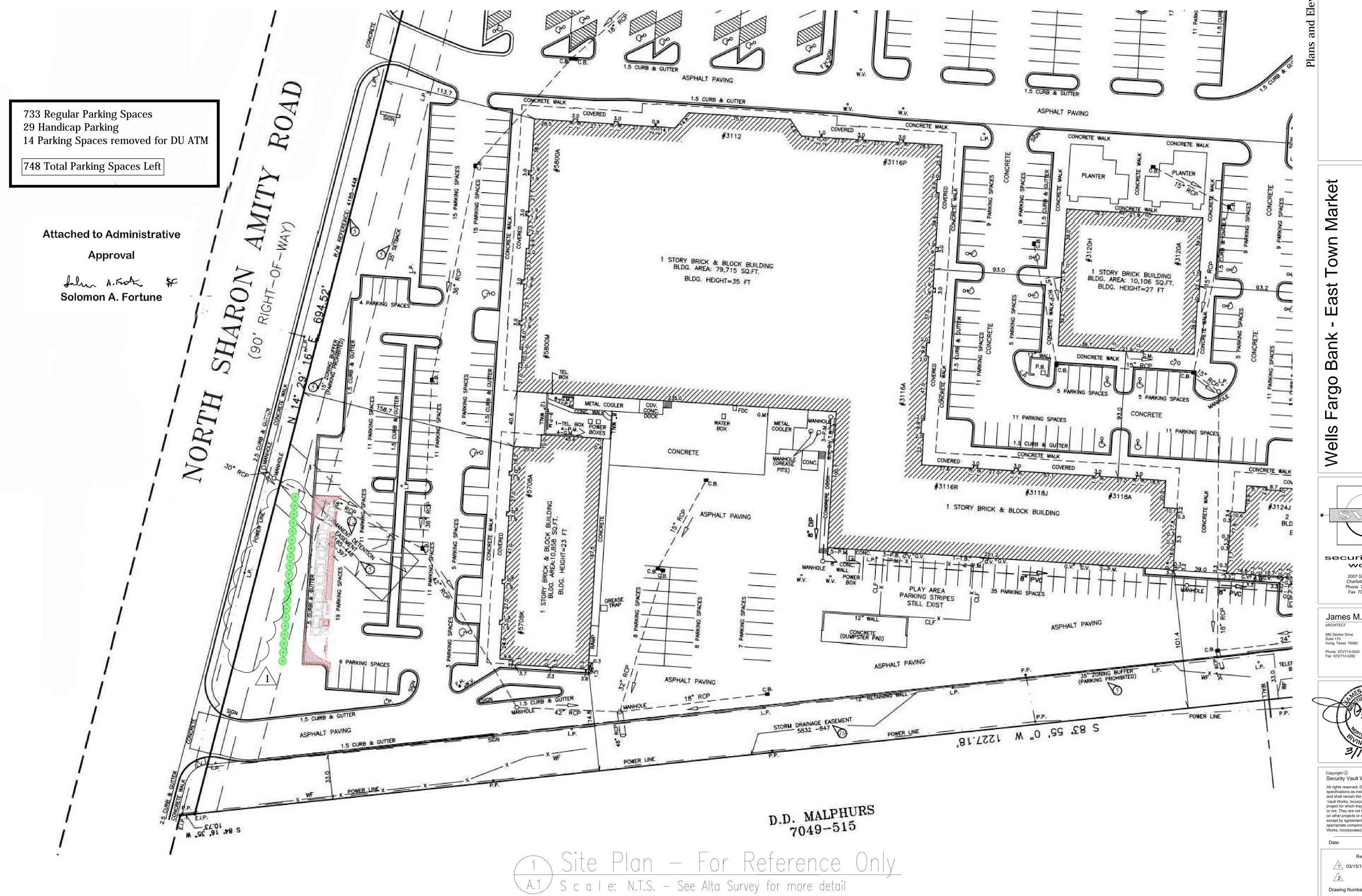
Building Codes:

2012 International Building Code 2011 National Electrical Code

Building Construction Type:

2B Unprotected non-combustible






East Town Market Bank Fargo Wells

security vault works 2007 Gateway Blvd Charlotte, NC 28208 Phone 704/399.4166 Fax 704/399.4355

James M. Hamill 580 Decker Drive Suite 170 Irving, Texas 75062



Copyright ©
Security Vault Works, Incorporated All rights reserved. Designs, drawings and specifications as instruments of service are and shall remain the property of Security project for which they are made is executed or not. They are not to be used by the owner on other projects or extensions to this project except by agreement in writing and with Works, Incorporated.

<u>/1</u> 03/15/16 <u>/3</u>

Drawing Number:

A. 1 SVW Project Number: Cad File Name:

GENERAL NOTES:

SPECIFICATIONS.


1. ALL WORK IS TO BE COORDINATED WITH

2. FOR STRUCTURAL AND ELECTRICAL DETAILS

REFER TO MANUFACTURER DRAWINGS AND

Phone 972/714.0420 Fax 972/714.0282

2007 Gateway Blvd Charlotte, NC 28208 Phone 704/399.4166 Fax 704/399.4355

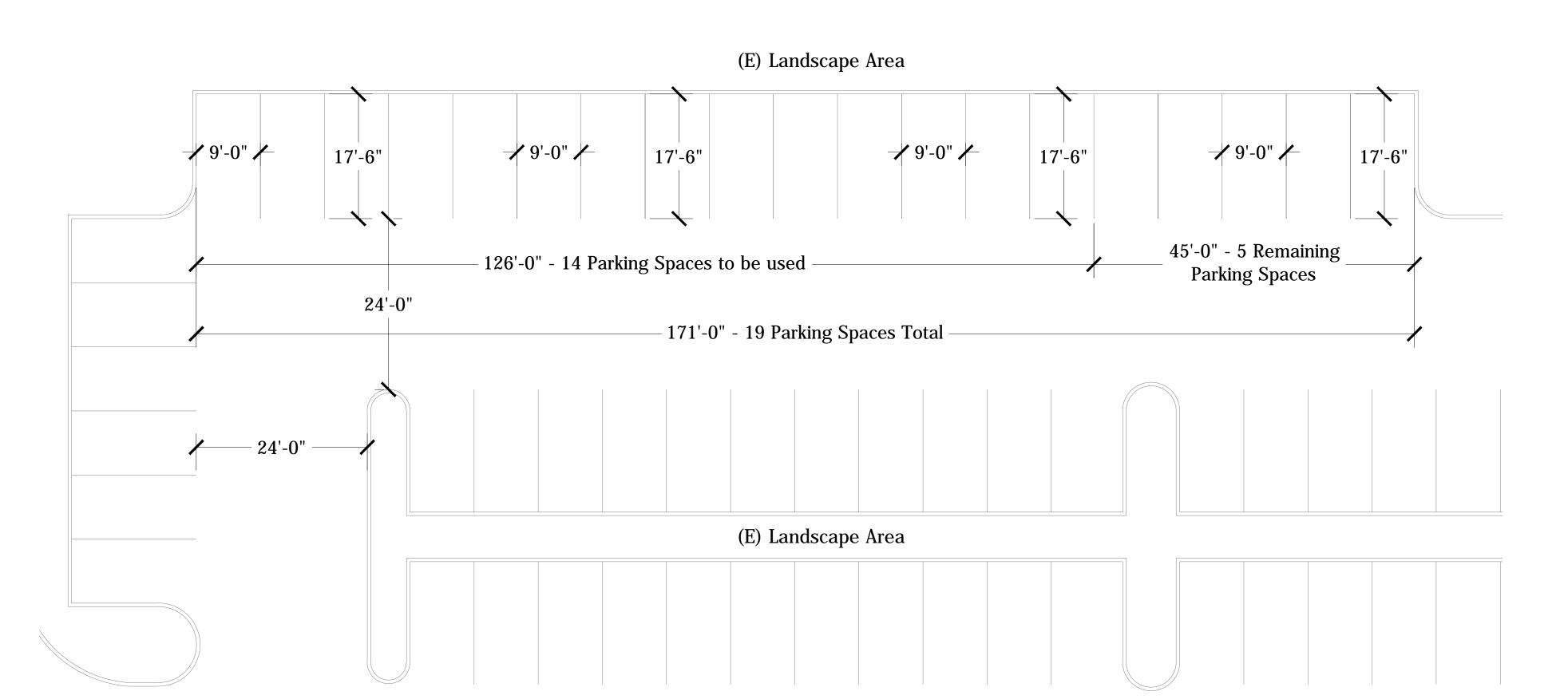


Copyright ©
Security Vault Works, Incorporated All rights reserved. Designs, drawings and specifications as instruments of service are and shall remain the property of Security project for which they are made is executed or not. They are not to be used by the owner on other projects or extensions to this project except by agreement in writing and with appropriate compensation to Security Vault Works, Incorporated.

Drawn By:

1 03/15/16 3 Drawing Number:

SVW Project Number: Cad File Name:

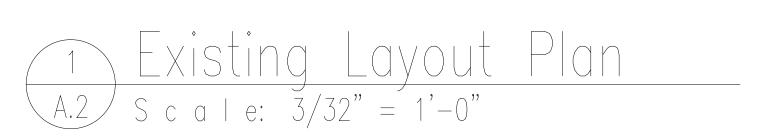


Attached to Administrative

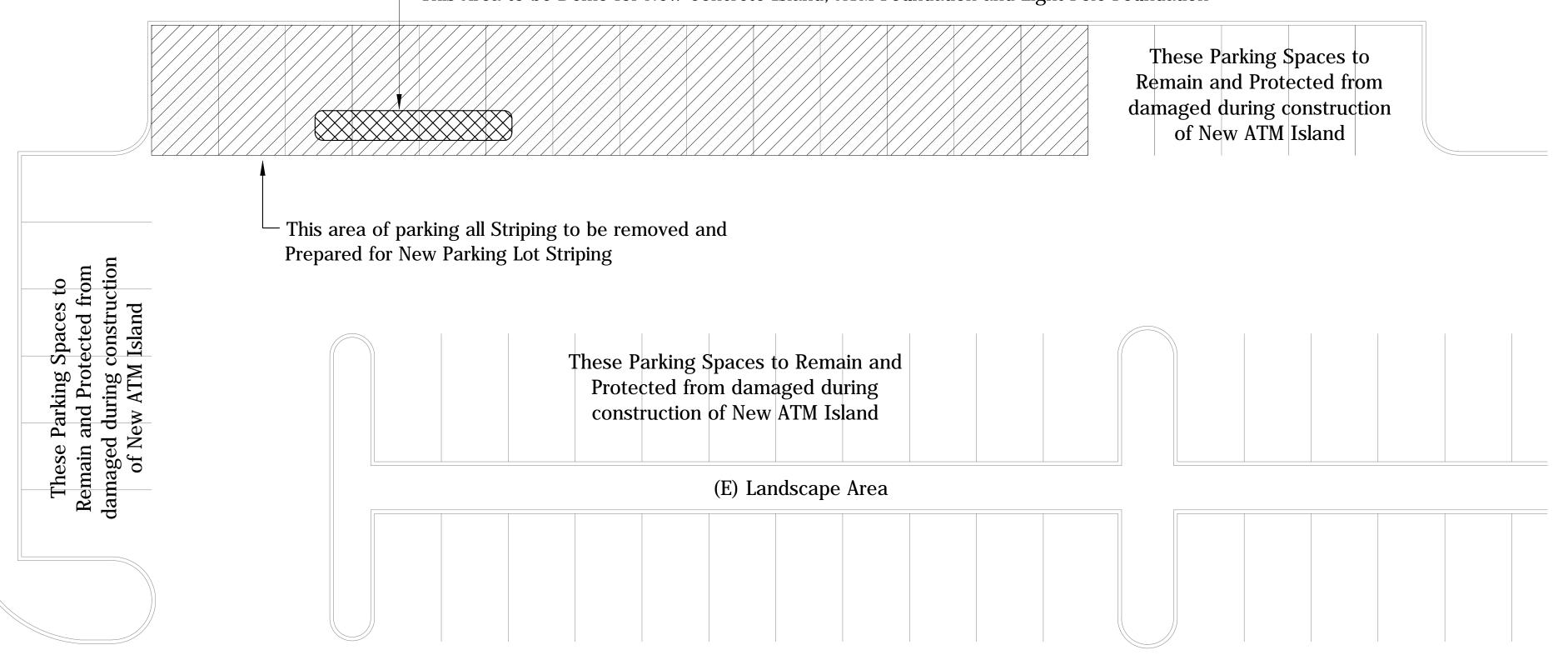
Approval

Solomon A. Fortune

July A. Fest \$F



This Area to be Demo for New Concrete Island, ATM Foundation and Light Pole Foundation






James M. Hamill
ARCHITECT

580 Decker Drive
Suite 170
Irving, Texas 75062

Phone 972/714.0420 Fax 972/714.0282



Copyright (a)
Security Vault Works, Incorporated
All rights reserved. Designs, drawings and specifications as instruments of service are and shall remain the property of Security Vault Works, Incorporated whether the project for which they are made is executed or not. They are not to be used by the owner on other projects or extensions to this project except by agreement in writing and with appropriate compensation to Security Vault Works, Incorporated.

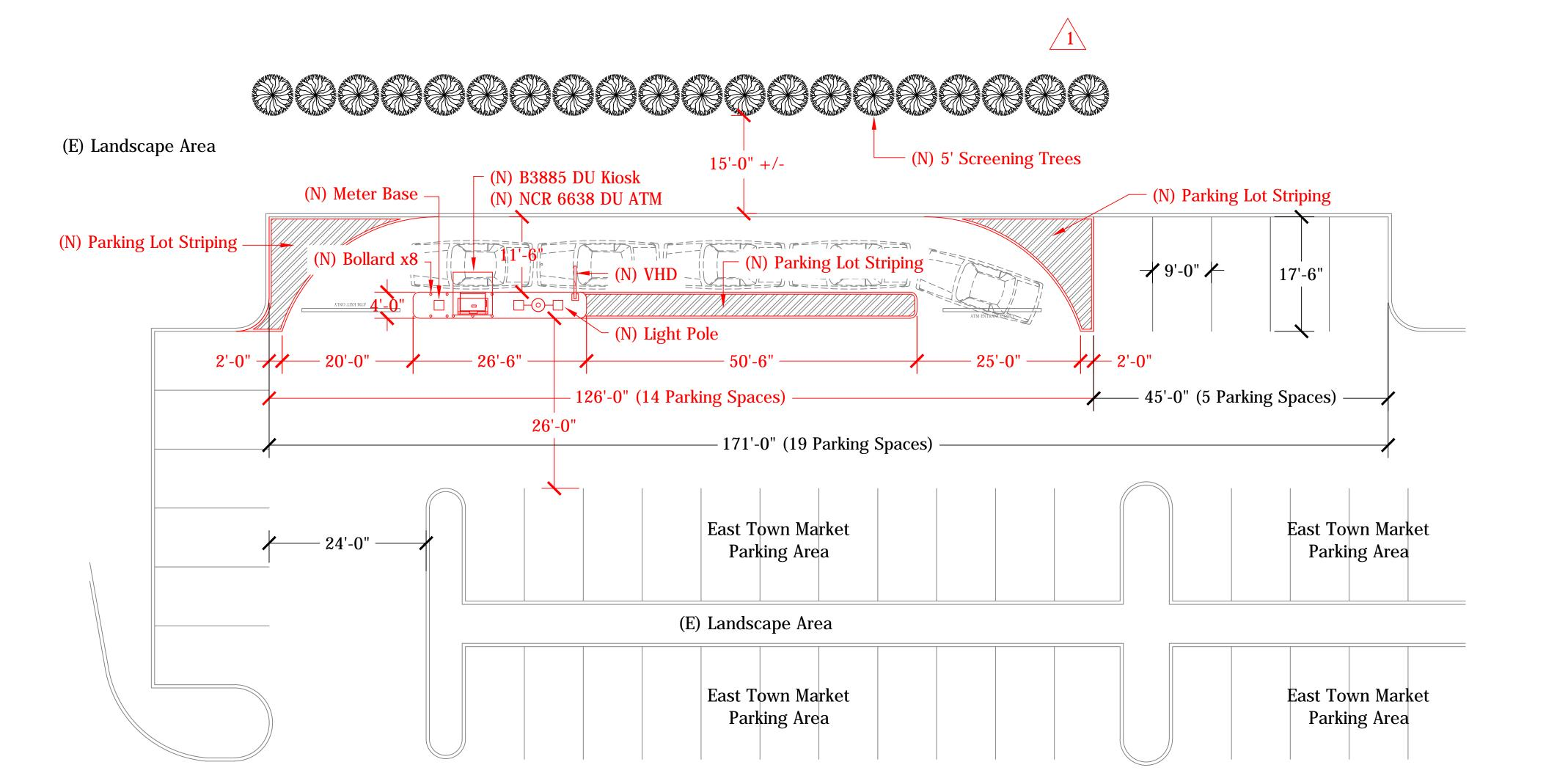
Date: Drawn By:

Revisions:

A.3

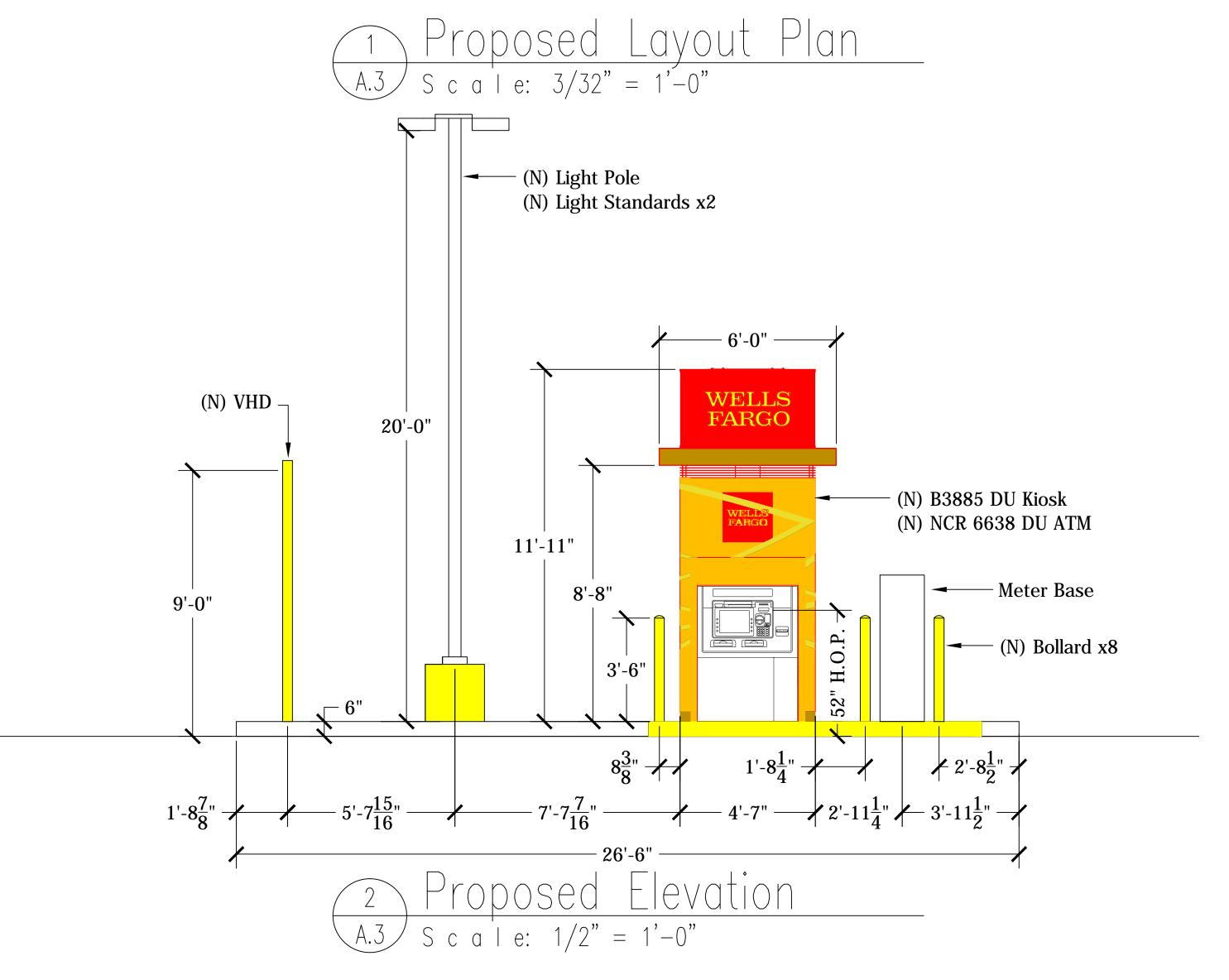
SVW Project Number:

Cad File Name:



Attached to Administrative Approval

Solomon A. Fortune



GENERAL NOTES:

 ALL WORK IS TO BE COORDINATED WITH THE BRANCH REPRESENTATIVE.
 FOR STRUCTURAL AND ELECTRICAL DETAILS REFER TO MANUFACTURER DRAWINGS AND SPECIFICATIONS.